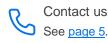


ANZ Research

New Zealand Weekly Data Wrap

2 May 2025

This is not personal advice. It does not consider your financial situation or goals. Refer to the Important Notice at the end of this document.



ANZ Proprietary data

Check out our latest releases below

- ANZ Business Outlook: <u>April 2025</u>
- <u>ANZ-Roy Morgan Consumer</u> Confidence: April 2025
- ANZ Truckometer: <u>March 2025</u>
- ANZ Commodity Price Index: March 2025
- <u>ANZ NZ Merchant and Card</u> <u>Spending: March 2025</u>

Key forecasts and rates

Our forecasts can be found on page 4.

Confused by acronyms or jargon? See a glossary <u>here</u>.

Update subscription preferences at <u>www.research.anz.com</u>

Listen to our daily podcast



Not exactly gangbusters

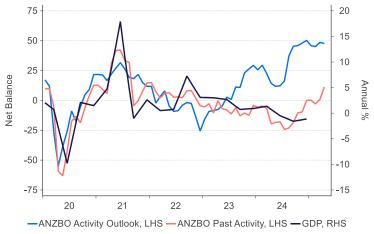
Overview: Our Business Outlook confirmed global tariff turmoil has weighed on firms' expectations. Meanwhile, an expected rise in the unemployment rate in Q1 (out next week) suggest the economy was hardly going gangbusters before US trade policy led to a global trade and confidence shock. Add a little less discretionary government spending to the outlook and one could tell a rather dovish tale this week, particularly if you look through pesky new upside risks to our Q2 CPI forecast.

Q1 labour market data out next week: <u>We've pencilled in</u> a 0.2%pt increase in the unemployment rate to 5.3% in Q1, as growth in the labour force (labour supply) outpaces labour demand (employment). That's a touch above the RBNZ's February MPS forecast of 5.2%, but if we're right (about the overall read on the labour market, not just the unemployment rate) it wouldn't be a game changer for the Committee's assessment of appropriate monetary conditions.

Other than Budget 2025 (out 22 May), the Q1 labour market release is the last major piece of domestic data ahead of the 28 May Monetary Policy Statement. However, given how much turbulent water has flowed under the global economic bridge since Q1 came to an end, it's fair to say that the signal on the labour market's trajectory could end up playing second fiddle to changes in the RBNZ's outlook if they choose to centralise some of the possible impacts of the global trade and confidence shock coming from US tariff policy. That's not to say the starting point won't matter. Rather, we'd just highlight that a positive surprise on the day (eg a tighter labour market than expected) may be more than offset by a more pessimistic growth outlook, while a negative surprise could instil a greater sense of urgency to lean against US-induced economic headwinds.

Businesses warier: Our <u>Business Outlook</u> survey for April had good news and bad news. The good news was that reported past activity, the best GDP indicator in the survey, jumped 10 points and is now in the black, suggesting the economy has returned to positive growth year-on-year (figure 1). The bad news is that when we split the sample and look at the responses that came in after the global tariff turmoil, all the forward-looking indicators appear to have taken a hit. We built a negative confidence impact into our downward growth forecast revision already; this data suggests it was justified. The question now is whether it will be a persistent hit or just a short-lived knee-jerk reaction. That will of course depend not least on whether the global ructions settle down or kick off again.

Figure 1. Expected and past ANZBO own activity and GDP growth



Source: Stats NZ, Macrobond, ANZ Research

NZ Economic News

ANZ's latest data releases, forecast updates and insights

- <u>NZ Property Focus: a quick look</u> over the neighbour's fence
- <u>NZ CPI Review: nothing much to</u> see here
- NZ Forecast Update and OCR Call Change
- NZ REINZ housing data: sales lifting but prices constrained by high inventories
- <u>NZ CPI Preview: headline up,</u> underlying trend down
- <u>RBNZ MPR Review: keep calm</u> and carry on... but ready to act
- NZIER QSBO: no hurdle to ongoing cuts
- <u>NZ Property Focus: plodding</u>
 <u>along</u>
- NZ GDP: bouncing off the bottom
- <u>NZ Property Focus: paving the</u> road to recovery
- <u>NZ scenarios and risks around</u> the OCR outlook
- NZ Economic Outlook: getting back on our feet
- <u>RBNZ Monetary Policy Statement</u> <u>Review & OCR Call Change</u>
- NZ labour market: as expected
- <u>NZ Property Focus: starting 2025</u> on a more stable footing
- <u>NZ CPI Review: more disinflation</u> <u>than meets the eye</u>
- NZ GDP: Thunk.
- <u>NZ 2024 HYEFU: staying the</u> <u>course amid choppy seas</u>
- <u>NZ Agri Focus: sun going down</u> on 2024
- <u>NZ Forecast Update: farmgate</u> milk price revised up to \$9.85
- <u>NZ Property Focus: the lights are</u> coming on
- <u>NZ Economic Outlook: finding</u> <u>neutral</u>
- <u>NZ Insight: FTA with Gulf</u> <u>countries bolsters trade</u> <u>opportunities</u>
- NZ Insight: fiscal musings
- NZ Insight: playing by the rules?
- <u>NZ Carbon Market: Emissions</u> <u>Trading Scheme settings</u>
- <u>NZ Insight: China consumer</u> caution impacting NZ exports

Click here for more.

Building consents rise sharply in March, but... The 9.6% m/m rise in building consents was enough to tentatively suggest the trend in consenting activity is beginning to lift (consistent with the recent signal in our ANZBO). However, the current signal is not stronger than our residential investment forecast, and typical volatility in these data means a m/m contraction next month would not surprise.

Property Focus: This week we put out our <u>April edition</u>. The housing market continues to get gradually back into gear. House sales rose 3.4% in March, with house prices eking another tiny monthly gain. However, the strong flow of new listings onto the market continued, meaning buyers still have plenty of choice. Prices will start to lift more meaningfully once the excess inventory has been worked through, but that will take time. In our feature article, we compare how the New Zealand and Australian housing markets have fared in recent years.

Lower operating allowance for Budget 2025 keeps forecast surplus alive: The Minister of Finance delivered a <u>pre-Budget speech</u> this week, noting that the Treasury has downgraded their growth forecasts for 2025 and 2026 and hinting that this will translate into a weaker forecast tax take. In broad terms, the Treasury's economic forecast tweak sounds similar to <u>the changes we recently</u> made to our economic outlook.

To preserve the long-overdue (and gradual) fiscal consolidation (following the last Government's pro-cyclical fiscal expansion) the Minister announced a \$1.1bn reduction in the operating allowance for Budget 2025 to \$1.3bn, hinting that while the Treasury are still finalising their forecasts, this should help preserve a return to OBEGALx surplus in the year to June 2029. Some might argue that reducing the operating allowance in the face of a weaker economic outlook is a "pro-cyclical" pivot, and in broad terms that's true. However, the previous Government's expansion was so unsustainably large that part of the cost to rectify that was always likely to include some very tough choices. Indeed, forecast "structural deficits" for years to come show that it's not the state of the economy driving persistent fiscal deficits. Rather, it's a fundamental imbalance in fiscal settings (ie tax settings are too low and/or spending is too high). The Government is aiming to address that by containing growth in new spending. But in cost-adjusted terms, a sizeable chunk of the last Government's expansion remains in baselines.

From a macroeconomic perspective, **reducing the operating allowance in the face of a weaker economy is not going to exacerbate any economic underperformance** caused by global factors. That's because the RBNZ will respond to the growth/inflationary implications of fiscal developments with a lowerthan-otherwise OCR (supporting households and businesses). While the reduction in the operating allowance only reflects around 0.25% of nominal GDP, that's still less pressure on short-term interest rates (all else equal). A rough rule of thumb implies the reduction could be worth around 5-10bp off the OCR – not enough to move the dial if the RBNZ is cutting in 25bp increments, but certainly enough to tip the balance to cut if other economic factors are also moving in that direction.

In terms of implications for the bond programme, we don't see much here to move the dial from what we said in last week's edition: that the 2025/26 programme is likely to see only a small tweak (if any) from the \$40bn programme signalled at HYEFU. Further, the fact that the Minister's speech suggests it's likely the Treasury will continue to forecast an OBEGALx surplus in the year to June 2029 also implies relatively small changes over the forecast horizon. As we noted last week, we'll do all our number crunching for the Budget once we have the monthly fiscal statements for March in the bag (out 8 May). But the way things are shaping up, a weaker economic outlook looks likely to be largely offset by lower discretionary operating spending and the fact that NZDM are on track to pre-fund around \$2.5bn of next year's bond programme.

A new upside risk to our Q2 CPI pick: Stats NZ advised this week that the increase in vehicle licensing fees that took place in Q1 was not incorporated into the Q1 CPI data, and that this will be captured in the Q2 release. That's a 0.1%pt upside risk to our Q2 CPI forecast of 0.4% q/q, but at this stage we'll wait and see how the upcoming SPI data land (April data out 15 May) before making any tweaks to our forecast. It's not uncommon for the SPI data to move the dial on our forecast by 0.1% pt, meaning these data could either offset or compound this development.

Financial Markets Update

Data calendar

What's coming up in the months ahead.

Date	Data/event
Tue 6 May	ANZ Commodity Price
(1:00pm)	Index – Apr
Wed 7 May	Global Dairy Trade
(early am)	auction
Wed 7 May (09:00am)	RBNZ FSR
Wed 7 May (10:45am)	Labour Market – Q1
Tue 13 May (10:00am)	ANZ Truckometer – Apr
Wed 14 May	Electronic Card
(10:45am)	Transactions – Apr
Wed 14 May (10:45am)	Net Migration – Mar
Thu 15 May (10:45am)	Selected Price Indexes – Apr
Fri 16 May (10:30am)	BusinessNZ Manuf PMI – Apr
Fri 16 May	RBNZ 2yr Inflation
(3:00pm)	Expectation – Q2
Mon 19 May (10:30am)	Performance Services Idx – Apr
Wed 21 May (early am)	Global Dairy Trade auction
Wed 21 May (10:45am)	Merchandise Trade – Apr
Thu 22 May (2:00pm)	Budget 2025
Fri 23 May (10:45am)	Retail Sales – Q1
Wed 28 May (10:45am)	Employment Indicators – Apr
Wed 28 May	RBNZ Monetary
(2:00pm)	Policy Statement
Thu 29 May (1:00pm)	ANZ Business Outlook – May
Fri 30 May	ANZ-RM Consumer
(10:00am)	Confidence – May
Fri 30 May (10:45am)	Building Permits – Apr
Tue 3 Jun (10:45am)	Terms of Trade – Q1
Wed 4 Jun (early am)	Global Dairy Trade auction
Wed 4 Jun (10:45am)	Volume of All Buildings – Q1
Thu 5 Jun	ANZ Commodity Price
(10:45am)	Index – May
Mon 9 Jun (10:45am)	Economic Survey of Manufacturing – Q1
Tue 10 Jun (10:00am)	ANZ Truckometer – May
Wed 11 Jun (10:45am)	Net Migration – Apr
Thu 12 Jun	Electronic Card
(10:45am)	Transactions – May
Friday 13 Jun (10:30am	BusinessNZ Manuf PMI – May
Mon 16 Jun (10:30am)	Performance Services
(10:30am) Tue 17 Jun	Idx – May Selected Price Indices
(10:45am)	– May

Interest rate markets

Short and long-end interest rates both fell over the course of this week, led by US bond yields, which started falling on ANZAC day and through the early part of this week. While there has been some upward correction overnight, weak US data has been a key driver, as have expectations for easier RBNZ policy, directionally consistent with our own recent downward revision to where we think the OCR will bottom out. Despite global tariff turmoil and clear signs of anxiety in our ANZBO survey, local markets have pushed back hard on the idea that the RBNZ might cut by 50bp next month. If the global backdrop deteriorates further, or if Q1 labour market data disappoint next week (not our expectation) we certainly wouldn't rule it out. Indeed at only about 10% priced, the market is arguably underplaying the odds. But for now, it makes sense for the RBNZ to continue its strategy of steady cuts while providing reassurance that they are in a good position to act aggressively if required. And strategically, the RBNZ could ease monetary conditions by lowering its OCR track. We suspect that would likely have more of an impact on the 2yr swap rate (and thus mortgage rates) than another outsized cut would. But either way, we think the risks to short-end rates remain biased to the downside.

FX markets

The Kiwi has done well over the past few weeks, and while it is off the 2025 highs just above 0.60 seen last week, gains seen over April have generally held. There has been plenty of talk of late in global FX markets about USD debasement and the possibility of the USD losing its reserve status. Alongside tariff woes and the pullback in US equity markets, those fears have weighed on the USD. But there are few alternatives to the US for anyone investing in any size, and a recent easing in the Trump administration's tariff rhetoric and criticism of the Fed (and the associated recovery of US equities off early-April lows) has assuaged some concerns. We think it is too soon to say that the Kiwi is completely out of the proverbial woods, especially with a 2.50% OCR beckoning, with sustained NZD strength somewhat reliant on lower global interest rates and stronger global growth. But that's not what we are seeing at the moment – instead, most analysts and global institutions such as the IMF are downgrading their global growth forecasts. That leaves us slightly cautious about how solid the foundations of recent NZD strength really are.

The week ahead

ANZ Commodity Price Index - April (Tuesday 6 May, 1:00pm).

Global Dairy Trade (Wednesday 7 May, early am). Futures are pointing to mixed moves across the components that appear set to net out as a small (<1%) decline in the GDT price index.

RBNZ Financial Stability Report – May (Wednesday 7 May, 9:00am). This always makes for a good read, but unless we get a surprise change to macroprudential policy settings (which we are not expecting), this shouldn't be a game changer for the outlook or markets.

Labour Market Statistics – Q1 (Wednesday 5 February, 10:45am). See our Preview.

Key Forecasts and Rates

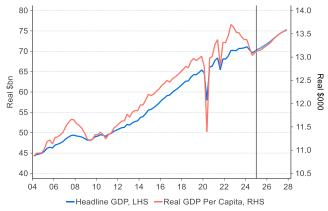
		Actual	I Forecast (end month)						
FX rates	Mar-25	Apr-25	Today	Jun-25	Sep-25	Dec-25	Mar-26	Jun-26	Sep-26
NZD/USD	0.569	0.592	0.591	0.550	0.570	0.590	0.600	0.610	0.620
NZD/AUD	0.910	0.926	0.926	0.902	0.905	0.922	0.923	0.924	0.925
NZD/EUR	0.526	0.521	0.523	0.491	0.500	0.509	0.517	0.517	0.525
NZD/JPY	84.9	84.7	86.0	79.8	79.8	81.4	81.6	81.7	81.8
NZD/GBP	0.440	0.443	0.445	0.423	0.432	0.440	0.441	0.449	0.449
NZ\$ TWI	67.7	69.2	69.3	65.6	67.5	69.5	70.3	70.9	71.6
Interest rates	Mar-25	Apr-25	Today	Jun-25	Sep-25	Dec-25	Mar-26	Jun-26	Sep-26
NZ OCR	3.75	3.50	3.50	3.25	2.75	2.50	2.50	2.50	2.50
NZ 90 day bill	3.61	3.43	3.40	2.89	2.62	2.62	2.62	2.62	3.04
NZ 2-yr swap	3.37	3.06	3.08	2.93	2.88	2.94	3.06	3.17	3.27
NZ 10-yr bond	4.49	3.80	4.49	4.50	4.25	4.00	3.75	3.75	4.00

Economic forecasts

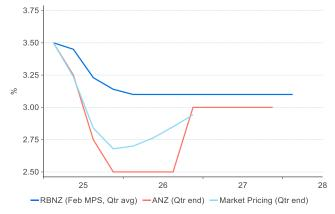
	Dec-24	Mar-25	Jun-25	Sep-25	Dec-25	Mar-26	Jun-26	Sep-26	Dec-26
GDP (% qoq)	0.7	0.6	0.4	0.6	0.6	0.6	0.7	0.8	0.7
GDP (% yoy)	-1.1	-0.9	0.6	2.3	2.2	2.2	2.5	2.7	2.8
CPI (% qoq)	0.5	0.9	0.4	0.6	0.4	0.4	0.3	0.7	0.4
CPI (% yoy)	2.2	2.5	2.5	2.5	2.3	1.8	1.7	1.8	1.7
Employment (% qoq)	-0.1	0.1	0.2	0.3	0.4	0.5	0.6	0.6	0.6
Employment (% yoy)	-1.1	-0.5	-0.4	0.5	1.0	1.4	1.8	2.1	2.3
Unemployment Rate (% sa)	5.1	5.3	5.3	5.3	5.2	5.0	4.8	4.7	4.6

Figures in bold are forecasts. mom: Month-on-Month; qoq: Quarter-on-Quarter; yoy: Year-on-Year. Click here for full ANZ forecasts

Figure 2. GDP level

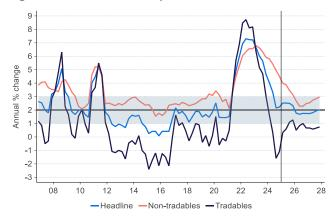




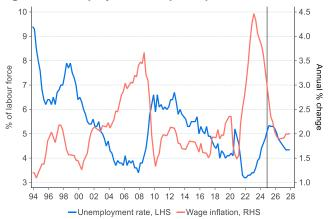


Source: Stats NZ, RBNZ, ICAP, Bloomberg, Macrobond, ANZ Research

Figure 3. CPI inflation components







Meet the team

We welcome your questions and feedback. Click here for more information about our team.



Sharon Zollner Chief Economist

Follow Sharon on Twitter @sharon_zollner

Telephone: +64 9 357 4094 Email: <u>sharon.zollner@anz.com</u>



David Croy Senior Strategist

Market developments, interest rates, FX, unconventional monetary policy, liaison with market participants.

Telephone: +64 4 576 1022 Email: <u>david.croy@anz.com</u>



Kyle Uerata Economic Statistician

Economic statistics, ANZ proprietary data (including ANZ Business Outlook), data capability and infrastructure.

Telephone: +64 21 633 894 Email: <u>kyle.uerata@anz.com</u> General enquiries: research@anz.com

Follow ANZ Research @ANZ_Research (global)



Miles Workman Senior Economist

Macroeconomic forecast co-ordinator, economic developments, labour market dynamics, inflation, fiscal and monetary policy.

Telephone: +64 21 661 792 Email: miles.workman@anz.com

Natalie Denne PA / Desktop Publisher

Business management, general enquiries, mailing lists, publications, chief economist's diary.

Telephone: +64 21 221 7438 Email: <u>natalie.denne@anz.com</u>

Important Notice

Last updated: 19 November 2024

This document (in the form of text, image, video or audio) is intended for ANZ Group's Institutional, Markets, Private Bank and Premier Banking clients. It should not be forwarded, copied or distributed. The opinions and research contained in it are (a) not personal financial advice; (b) provided for information only; and (c) general in nature and do not take into account your financial situation or goals.

This document may be restricted by law in certain jurisdictions. Recipients must observe all relevant restrictions.

Disclaimer for all jurisdictions: This document is prepared and distributed in your country/region by Australia and New Zealand Banking Group Limited (ABN11 005 357 522) (**ANZ**), a company incorporated in Australia or (if otherwise stated), by its subsidiary or branch (herein collectively referred to as **ANZ Group**). The views expressed in it are those of ANZ Research, an independent research team of Australia and New Zealand Banking Group Limited.

This document is distributed on the basis that it is only for the information of the specified recipient or permitted user of the relevant website (recipients).

This document is solely for informational purposes and nothing in it is intended to be an invitation, solicitation or offer by ANZ Group to sell, or buy, receive or provide any product or service, or to participate in a particular trading strategy.

Distribution of this document to you is only as may be permissible by the laws of your jurisdiction, and is not directed to or intended for distribution or use by recipients resident or located in jurisdictions where its use or distribution would be contrary to those laws or regulations, or in jurisdictions where ANZ Group would be subject to additional licensing or registration requirements. Further, any products and services mentioned in this document may not be available in all countries.

ANZ Group in no way provides any personal financial, legal, taxation or investment advice to you in connection with any product or service discussed in this document. Before making any investment decision, recipients should seek independent financial, legal, tax and other relevant advice having regard to their particular circumstances.

Whilst care has been taken in the preparation of this document and the information contained within is believed to be accurate and made on reasonable grounds on the date it was published, ANZ Group does not represent or warrant the accuracy or completeness of the information. Further, ANZ Group does not accept any responsibility to inform you of any matter that subsequently comes to its notice which may affect the accuracy of the information in this document.

This document may contain forward looking statements or opinions including statements regarding our intent, belief or current expectations regarding economic and market conditions, financial instruments and credit markets. Such statements are usually predictive in character, may not be accurate once the future becomes known and should not be relied upon when making investment decisions. Past performance is not a reliable indicator of future performance. ANZ does not accept any responsibility to inform you of any revisions to these forward-looking statements to reflect events or circumstances occurring after the date of this document.

Preparation of this document and the opinions expressed in it may involve material elements of subjective judgement and analysis. Unless specifically stated otherwise: they are current on the date of this document and are subject to change without notice; and, all price information is indicative only. Any opinions expressed in this document are subject to change at any time without notice.

ANZ Group does not guarantee the performance of any product mentioned in this document. All investments entail a risk and may result in both profits and losses. Any products and services described in this document may not be suitable for all investors, and transacting in these products or services may be considered risky.

ANZ Group expressly disclaims any responsibility and shall not be liable for any loss, damage, claim, liability, proceedings, cost or expense (Liability) arising directly or indirectly and whether in tort (including negligence), contract, equity or otherwise (including infringement of any third party rights) out of or in connection with this document and your use of it to the extent permissible under relevant law. The contents of this document have not been reviewed by any regulatory body or authority in any jurisdiction.

ANZ Group may have an interest in the subject matter of this document. They may receive fees from customers for dealing in any products or services described in this document, and their staff and introducers of business may share in such fees or remuneration that may be influenced by total sales, at all times received and/or apportioned in accordance with local regulatory requirements. Further, they or their customers may have or have had interests or long or short positions in any products or services described in this document, and may at any time make purchases and/or sales in them as principal or agent, as well as act (or have acted) as a market maker in such products. This document is published in accordance with ANZ Group's policies on conflicts of interest and ANZ Group maintains appropriate information barriers to control the flow of information between businesses within the group.

Your ANZ Group point of contact can assist with any questions about this document including for further information on these disclosures of interest.

Australia. ANZ holds an Australian Financial Services licence no. 234527. For a copy of ANZ's Financial Services Guide please <u>click here</u> or request from your ANZ point of contact.

Brazil. This document is distributed on a cross border basis and only following request by the recipient. No securities are being offered or sold in Brazil under this document, and no securities have been and will not be registered with the Securities Commission - CVM.

Brunei, Japan, Kuwait, Malaysia, Switzerland, Taiwan. This document is distributed in each of these jurisdictions by ANZ on a cross-border basis.

Cambodia. The information contained in this document is confidential and is provided solely for your use upon your request. This does not constitute or form part of an offer or solicitation of any offer to engage services, nor should it or any part of it form the basis of, or be relied in any connection with, any contract or commitment whatsoever. ANZ does not have a licence to undertake banking operations or securities business or similar business, in Cambodia. By requesting financial services from ANZ, you agree, represent and warrant that you are engaging our services wholly outside of Cambodia and subject to the laws of the contract governing the terms of our engagement.

Canada. This document is general information only, is intended for institutional use only – not retail, and is not meant to be tailored to the needs and circumstances of any recipient. In addition, this document is not intended to be an offer or solicitation to purchase or sell any security or other financial instrument or to employ a specific investment strategy.

Chile. You understand and agree that ANZ is not regulated by Chilean Authorities and that the provision of this document is not subject to any Chilean supervision and is not guaranteed by any regulatory or governmental agency in Chile.

Fiji. For Fiji regulatory purposes, this document and any views and recommendations are not to be deemed as investment advice. Fiji investors must seek licensed professional advice should they wish to make any investment in relation to this document.

Hong Kong. This document is issued or distributed in Hong Kong by the Hong Kong branch of ANZ, which is registered at the Hong Kong Monetary Authority to conduct Type 1 (dealing in securities), Type 4 (advising on securities) and Type 6 (advising on corporate finance) regulated activities. The contents of this document have not been reviewed by any regulatory authority in Hong Kong. If you are in any doubt about any of the contents of this document, you should obtain independent professional advice.

India. If this document is received in India, only you (the specified recipient) may print it provided that before doing so, you specify on it your name and place of printing.

Israel. ANZ is not a holder of a licence granted in Israel pursuant to the Regulation of Investment Advising, Investment Marketing and Portfolio Management Law, 1995 ("Investment Advice Law") and does not hold the insurance coverage required of a licensee pursuant to the Investment Advice Law. This publication has been prepared exclusively for Qualified Clients as such term is defined in the First Schedule to the Investment Advice Law. As a prerequisite to the receipt of a copy of this publication a recipient will be required to provide confirmation and evidence that it is a Qualified Client. Nothing in this publication should be considered Investment Advice or Investment Marketing as defined in the Investment Advice Law. Recipients are encouraged to seek competent investment advice from a locally licensed investment adviser prior to making any investment.

Macau. Click here to read the disclaimer for all jurisdictions in Mandarin. 澳门. 点击此处阅读所有司法管辖区的免责声明的中文版。

Myanmar. This document is intended to be general and part of ANZ's customer service and marketing activities when implementing its functions as a licensed bank. This document is not Securities Investment Advice (as that term is defined in the Myanmar Securities Transaction Law 2013).

New Zealand. This document is distributed in New Zealand by ANZ Bank New Zealand Limited. The material is for information purposes only and is not financial advice about any product or service. We recommend you seek advice about your financial situation and goals before acquiring or disposing of (or not acquiring or disposing of) a financial product.

Oman. ANZ neither has a registered business presence nor a representative office in Oman and does not undertake banking business or provide financial services in Oman. Consequently, ANZ is not regulated by either the Central Bank of Oman (CBO) or Oman's Capital Market Authority (CMA). The information contained in this document is for discussion purposes only and neither constitutes an offer of securities in Oman as contemplated by the Commercial Companies Law of Oman (Royal Decree 4/74) or the Capital Market Law of Oman (Royal Decree 80/98), nor does it constitute an offer to sell, or the solicitation of any offer to buy non-Omani securities in Oman as contemplated by Article 139 of the Executive Regulations to the Capital Market Law (issued vide CMA Decision 1/2009). ANZ does not solicit business in Oman and the only circumstances in which ANZ sends information or material describing financial products or financial services to recipients in Oman, is where such information or material has been requested from ANZ and the recipient understands, acknowledges and agrees that this document has not been approved by the CBO, the CMA or any other regulatory body or authority in Oman. ANZ does not market, offer, sell or distribute any financial or investment products or services in Oman and no subscription to any securities, products or financial services may or will be consummated within Oman. Nothing contained in this document is intended to constitute Omani investment, legal, tax, accounting or other professional advice.

People's Republic of China (PRC). This document may be distributed by either ANZ or Australia and New Zealand Bank (China) Company Limited (ANZ China). Recipients must comply with all applicable laws and regulations of PRC, including any prohibitions on speculative transactions and CNY/CNH arbitrage trading. If this document is distributed by ANZ or an Affiliate (other than ANZ China), the following statement and the text below is applicable: No action has been taken by ANZ or any affiliate which would permit a public offering of any products or services of such an entity or distribution or re-distribution of this document in the PRC. So, the products and services of such entities are not being offered or sold within the PRC by means of this document or any other document. This document may not be distributed, re-distributed or published in the PRC, except under circumstances that will result in compliance with any applicable laws and regulations. If and when the material accompanying this document relates to the products and/or services of ANZ China, the following statement and the text below is applicable: This document is distributed by ANZ china in the Mainland of the PRC.

Peru. The information contained in this document has not been, and will not be, registered with or approved by the Peruvian Superintendency of the Securities Market (Superintendencia del Mercado de Valores, **SMV**) or the Lima Stock Exchange (Bolsa de Valores de Lima, **BVL**) or under the Peruvian Securities Market Law (Legislative Decree 6 861), and will not be subject to Peruvian laws applicable to public offerings in Peru. To the extent this information refers to any securities or interests, it should be noted the securities or interests may not be offered or sold in Peru, except if (i) such securities or interests were previously registered with the Peruvian Superintendency of the Securities Market, or (ii) such offering is considered a private offering in Peru under the securities laws and regulation of Peru.

Qatar. This document has not been, and will not be:

- lodged or registered with, or reviewed or approved by, the Qatar Central Bank (QCB), the Qatar Financial Centre (QFC) Authority, QFC Regulatory Authority or any other authority in the State of Qatar (Qatar); or
- authorised or licensed for distribution in Qatar, and the information contained in this document does not, and is not intended to, constitute a
 public offer or other invitation in respect of securities in Qatar or the QFC.

The financial products or services described in this document have not been, and will not be:

- registered with the QCB, QFC Authority, QFC Regulatory Authority or any other governmental authority in Qatar; or
- authorised or licensed for offering, marketing, issue or sale, directly or indirectly, in Qatar.

Accordingly, the financial products or services described in this document are not being, and will not be, offered, issued or sold in Qatar, and this document is not being, and will not be, distributed in Qatar. The offering, marketing, issue and sale of the financial products or services described in this document and distribution of this document is being made in, and is subject to the laws, regulations and rules of, jurisdictions outside of Qatar and the QFC. Recipients of this document must abide by this restriction and not distribute this document in breach of this restriction. This document is being sent/issued to a limited number of institutional and/or sophisticated investors (i) upon their request and confirmation that they understand the statements above; and (ii) on the condition that it will not be provided to any person other than the original recipient, and is not for general circulation and may not be reproduced or used for any other purpose.

Singapore. To the extent that this document contains any statements of opinion and/or recommendations related to an investment product or class of investment product (as defined in the Financial Advisers Act 2001), this document is distributed in Singapore by ANZ solely for the information of "accredited investors", "expert investors" or (as the case may be) "institutional investors" (each term as defined in the Securities and Futures Act 2001 of Singapore). ANZ is licensed in Singapore under the Banking Act 1970 of Singapore and is exempted from holding a financial adviser's licence under Section 23(1)(a) of the Financial Advisers Act 2001 of Singapore. In respect of any matters arising from, or in connection with, the distribution of this document in Singapore, please speak to your usual ANZ contact in Singapore.

United Arab Emirates (UAE). This document is distributed in the UAE or the Dubai International Financial Centre (DIFC) (as applicable) by ANZ. This document does not, and is not intended to constitute: (a) an offer of securities anywhere in the UAE; (b) the carrying on or engagement in banking, financial and/or investment consultation business in the UAE under the rules and regulations made by the Central Bank of the UAE, the Emirates Securities and Commodities Authority or the UAE Ministry of Economy; (c) an offer of securities within the meaning of the Dubai International Financial Centre Markets Law (**DIFCML**) No. 12 of 2004; and (d) a financial promotion, as defined under the DIFCML No. 1 of 200. ANZ DIFC Branch is regulated by the Dubai Financial Services Authority (**DFSA**). The financial products or services described in this document are only available to persons who qualify as "Professional Clients" or "Market Counterparty" in accordance with the provisions of the DFSA rules.

United Kingdom. This document is distributed in the United Kingdom by Australia and New Zealand Banking Group Limited (ANZ) solely for the information of persons who would come within the Financial Conduct Authority (FCA) definition of "eligible counterparty" or "professional client". It is not intended for and must not be distributed to any person who would come within the FCA definition of "retail client". Nothing here excludes or restricts any duty or liability to a customer which ANZ may have under the UK Financial Services and Markets Act 2000 or under the regulatory system as defined in the Rules of the Prudential Regulation Authority (PRA) and the FCA. ANZ considers this document to constitute an Acceptable Minor Non-Monetary Benefits (AMNMB) under the relevant inducement rules of the FCA. ANZ is authorised in the United Kingdom by the PRA and is subject to regulation by the FCA and limited regulation by the PRA. Details about the extent of our regulation by the PRA are available from us on request.

United States. Except where this is a FX-related document, this document is distributed in the United States by ANZ Securities, Inc. (ANZ SI) which is a member of the Financial Regulatory Authority (FINRA) (www.finra.org) and registered with the SEC. ANZSI's address is 277 Park Avenue, 31st Floor, New York, NY 10172, USA (Tel: +1 212 801 9160 Fax: +1 212 801 9163). ANZSI accepts responsibility for its content. Information on any securities referred to in this document may be obtained from ANZSI upon request. This document or material is intended for institutional use only – not retail. If you are an institutional customer wishing to effect transactions in any securities referred to in this document you must contact ANZSI, not its affiliates. ANZSI is authorised as a broker-dealer only for institutional customers, not for US Persons (as "US person" is defined in Regulation S under the US Securities Act of 1933, as amended) who are individuals. If you should cease to use our website or have otherwise received this document and are a US Person who is an individual: to avoid loss, you should cease to use our website by unsubscribing or should notify the sender and you should not act on the contents of this document, in any way. Non-U.S. analysts may not be subject to FINRA Rule 2242 restrictions on communications with the subject company, public appearances and trading securities held by the analysts. Where this is a FX-related document, it is distributed in the United States by ANZ's New York Branch, which is also located at 277 Park Avenue, 31st Floor, New York, NY 10172, USA (Tel: +1 212 801 916 0 Fax: +1 212 801 9163).

Vietnam. This document is distributed in Vietnam by ANZ or ANZ Bank (Vietnam) Limited, a subsidiary of ANZ.